



SPECTRALOCK® PRO Grout*

Globally Proven Construction Solutions

















FEATURES BENEFITS Improved physical properties make installations with SPECTRALOCK® PRO Grout stronger and more durable, Meets ANSI A118.3 properties with excellent stain and chemical resistance. Ideal for floor and wall applications One grout does it all; SPECTRALOCK PRO Grout does not require an additive for wall or narrow joint installations. Perfect colour uniformity; no blotchiness or shading, will not discolour from neutral household cleaners. Vibrant, consistent colour Ease of maintenance SPECTRALOCK PRO Grout never needs sealing; helps keep tile installation looking brand new for years. Unique design capabilities Optional DAZZLE™ component is a design element that compliments tile and stone; metallic accents, mother of pearl and glow-in-the-dark bring grout to the forefront. Inhibits the growth of stain-causing mould and mildew in the grout joint with antimicrobial product protection. Fights mould and mildew Greenguard certified for better indoor air quality Contributes to LEED Certification and low VOCs.

- Interior and exterior on floors and walls
- Swimming pools, fountains and permanent wet areas
- Ideal for re-grouting applications
- Residential and commercial, ceramic tile, glass tile and stone applications

Packaging

Mini Carton Yield: 4 x 0.7 litre	A: 4 x 0.14 k B: 4 x 0.14 k C: 4 kg
Full Unit Yield: 3.0 litres	A: 0.6 kg B: 0.6 kg C: 4 kg
Commercial Unit Yield: 12.0 litres	A: 4 x 0.6 kg B: 4 x 0.6 kg C: 4 x 4 kg

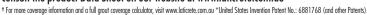
Available Colours

40 Lifestyle Colours (Refer to LATICRETE Grout Colour Chart for complete colour

Approximate Coverage per Full Unit[†] - m²

Tile Size	Grout Joint Size (mm)						
(mm)	1.5 mm	3 mm	4.5 mm	6 mm	9 mm	12 mm	
25 x 25 x 6	4.5	2.4	1.8	1.4	1.1	0.9	
50 x 50 x 6	8.6	4.5	3.1	2.4	1.8	1.4	
106 x 106 x 7.5	14.2	7.3	4.9	3.8	2.6	2.0	
100 x 200 x 12	8.4	4.3	2.9	2.2	1.6	1.2	
150 x 150 x 9	16.7	8.5	5.7	4.4	3.0	2.3	
200 x 200 x 9	22.2	11.2	7.6	5.7	3.9	3.0	
300 x 300 x 9	33.1	16.7	11.2	8.5	5.7	4.4	
325 x 325 x 9	35.9	18.2	12.1	9.2	6.2	4.7	
400 X 400 X 9	44.1	22.2	14.9	11.2	7.6	5.7	
450 x 450 x 9	49.6	24.9	16.7	12.6	8.5	6.4	
600 x 600 x 9	66.0	33.1	22.2	16.7	11.2	8.5	

For the latest information on the features and use of this product, consult the product Data Sheet on our website at www.laticrete.com.au



Snan for information

